

Technical data sheet

SRFA

Rotary actuator with emergency control function for ball valves • Nominal torgue 20 Nm

- Nominal voltage
- AC 24...240 V / DC 24...125 V
- Control Open-close
- Deenergised closed (NC)



Technical data

Electrical data		AC 24240 V / DC 24125 V
Electrical data	Nominal voltage	
	Nominal voltage frequency	50/60 Hz AC 19.2264 V / DC 21.6137.5 V
	Nominal voltage range	AC 19.2264 V / DC 21.6137.5 V
	Power consumption in operation	3.5 W
	Power consumption in rest position	18 VA
	Power consumption for wire sizing	Cable 1 m, 2 x 0.75 mm ²
	Connection supply / control Parallel operation	Yes (note the performance data)
Functional data	Torque motor	Min. 20 Nm
	Torque spring return	Min. 20 Nm
	Direction of rotation spring-return	Deenergised NC, valve closed (A - $AB = 0\%$)
	Manual override	By means of hand crank and locking switch
	Angle of rotation	90°
	Running time motor	75 s / 90°
	Running time emergency setting position	<20 s / 90°
	Sound power level motor max.	45 dB(A)
	Position indication	Mechanical
	Service life	Min. 60,000 emergency positions
Safety	Protection class IEC/EN	II Protective insulated
	Protection class UL	II Protective insulated
	Degree of protection IEC/EN	IP54
	Degree of protection NEMA/UL	NEMA 2, UL Enclosure Type 2
	EMC	CE according to 2004/108/EC
	Low voltage directive	CE according to 2006/95/EC
	Certification IEC/EN	IEC/EN 60730-1 and IEC/EN 60730-2-14
	Certification UL	cULus according to UL 60730-1A, UL 60730-2-
		14 and CAN/CSA E60730-1:02
	Mode of operation	Type 1.AA
	Rated impulse voltage supply / control	4 kV
	Control pollution degree	3
	Ambient temperature	-3050°C
	Non-operating temperature	-4080°C
	Ambient humidity	95% r.h., non-condensing
	Maintenance	Maintenance-free
Weight	Weight approx.	2.3 kg

Safety notes



• This device has been designed for use in stationary heating, ventilation and air conditioning systems and is not allowed to be used outside the specified field of application, especially in aircraft or in any other airborne means of transport.

- Caution: Power supply voltage!
 - Only authorised specialists may carry out installation. All applicable legal or institutional installation regulations must be complied during installation.
- The device may only be opened at the manufacturer's site. It does not contain any parts that can be replaced or repaired by the user.
- The cables must not be removed from the device.

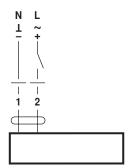
SRFA	Rotary spring-return actuator, Open-close, AC 24240 V / DC 24125 V, 20 Nm	BELIMO
Safety notes		
	 The device contains electrical and electronic components and disposed of as household refuse. All locally valid regulations a be observed. 	
Product features		
Mode of operation	 The actuator is equipped with a universal voltage feed module that can utilise supply voltages of AC 24 240V and DC 24 125V. The actuator moves the valve to the operating position at the same time as tensioning the return spring. The valve is turned back to the emergency position by spring force when the supply voltage is interrupted. 	
Direct mounting	Simple direct mounting on the ball valve with only one screw. Th in relation to the ball valve can be selected in 90° steps.	e mounting orientation
Manual override	Manual actuation of the valve with manual elevator crank, engag switch at any position. Unlocking is manual or automatic by apply voltage.	
High functional reliability	The actuator is overload protected, requires no limit switches and when the end stop is reached.	d automatically stops
Adjustable angle of rotation	Adjustable angle of rotation with mechanical end stop.	

Electrical installation

Notes	 Caution: Power supply voltage! Parallel connection of other actuators possible. Observe the performance data.
-------	--

Wiring diagrams

AC 24...240 V / DC 24...125 V, open-close

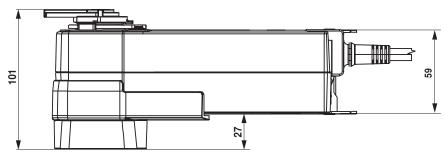


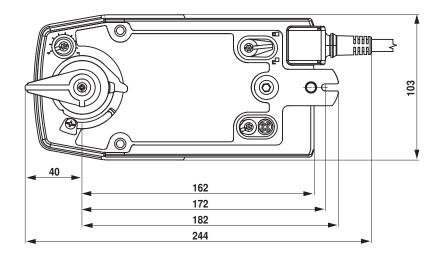
Cable colours: 1 = blue 2 = brown



Dimensions [mm]

Dimensional drawings





Further documentation

- Overview Valve-actuator combinations
- Data sheets for ball valves
- · Installation instructions for actuators and/or ball valves
- General notes for project planning